

Resolutions of Appreciation





James and Diann Robbers Purdue Center for Cancer Research	\$2.28M
J. David Schweikle School of Aeronautics and Astronautics	\$1.25M
John (d. 2014) and Ellen (d. 2021) Ford Purdue Center for Cancer Research	Undisclosed
Phyllis Melick Purdue Center for Cancer Research	Undisclosed



- -

Protect Purdue

Protect Myself. Protect Others. Protect Purdue.









Annual Application Trends




	FUNIVERSITY.										
Applications	2014	2015	2016	2017	2018	2019	2020	2021	2022	Change 2014-22	
International	11,584	13,376	13,715	12,722	12,303	11,207	11,330	10,376	13,683 Record	18%	
Non-resident	19,681	22,611	24,913	25,261	29,590	31,988	34,014	37,331	42,450 Record	116%	
Resident	8,760	9,390	10,148	10,933	11,549	11,717	11,935	11,466	12,176 Record	39%	
Total	40,025	45,377	48,776	48,916	53,442	54,912	57,279	59,173	68,309 Record	71%	
Undergraduate Enrollment	29,255	29,497	30,043	31,006	32,672	33,646	34,920	37,101	≈38,000 <i>Record</i>	≈30%	

Board of Trustees Meeting Topics





FEB: Strategic Initiative Update



AUG: End of Year Report



APRIL: Affordability



OCT: Enrollment & Graduation



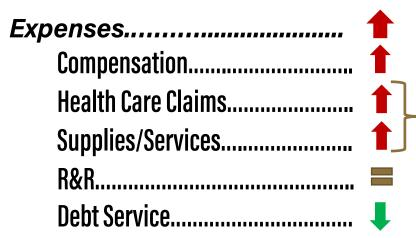
DEC: Institutional Reputation

FY22 Year-in-Review: System-wide Finances









Increases from pandemic lows but still below 5 PURDUE Protect Purdue

FY22 Year-in-Review: System-wide Finances



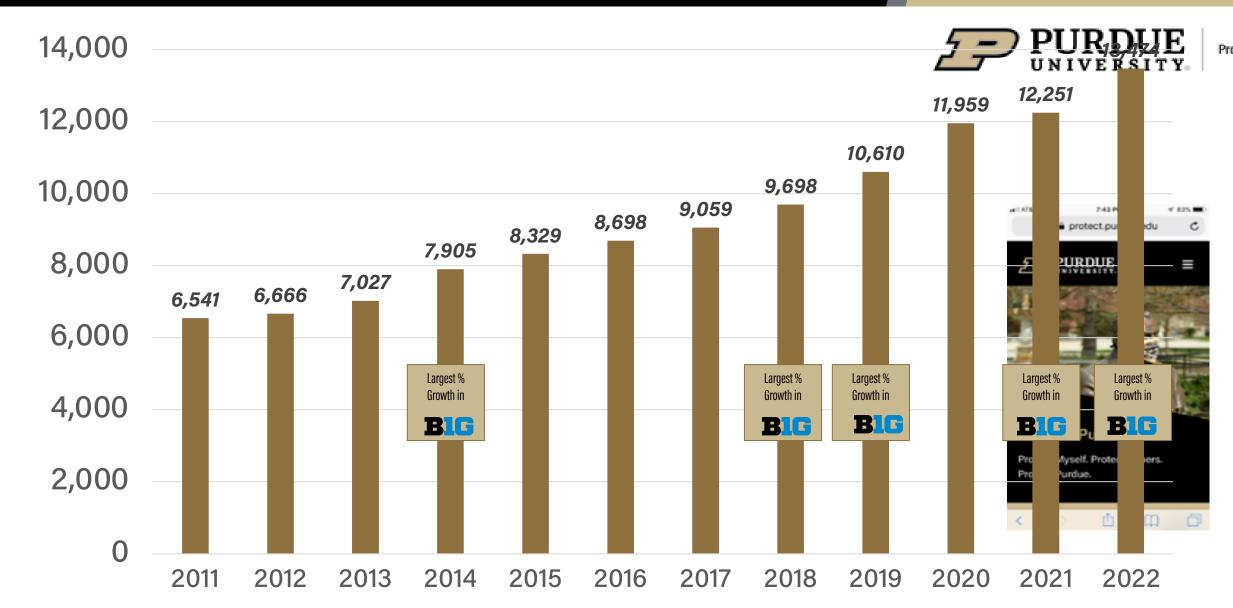
- Steady state surplus on all campuses
- West Lafayette tuition freeze extended through 11th year (2023-24)
- Compensation increases
 - 3% on July 1, 2021
 - December employee appreciation payment
 - 4% + 1% on July 1, 2022
 - Largest increase at Purdue in at least two decades and largest FY23 increase among B1G peers
- \$17.5M of Enrollment Growth investments:
 - 43 net new faculty, 49 net new lecturers, 138 net new teaching assistantships
 - \$20 million planned in FY23, with 95 faculty lines Record
- \$8M of Next Moves investments
 - Led to \$23.3M contract funding awarded to PARI in its first year
- 15%+ growth in sponsored program expenditures
- \$198M of new capital projects approved without debt financing
- AAA bond rating reaffirmed
- Purdue Global in black with modest growth in enrollment





Undergraduate Summer Enrollment





Improving Retention for Summer Start



First Time Full Time Summer Start Students



Protect Purdue

Protect Purdue.

Year	N	1-Year Retention	2-Year Retention	3-Year Retention	<4-Year Graduation	4-Year Graduation	5-Year Graduation
2016	161	79.5%	73.9%	72.7%	8.1%	47.2%	64.0%
2017	149	77.9%	73.8%	73.2%	6.7%	52.3%	70.5%**
2018	163	82.8%	79.1%	71.8%	12.3%	55.2%**	
2019	157	87.3%	75.2%	67.5%*	5.1%**		
2020	210	84.3%	76.2%*				
2021	169	74.6%*				in Fall 2000 and in	

*Based on preliminary Fall 2022 registration

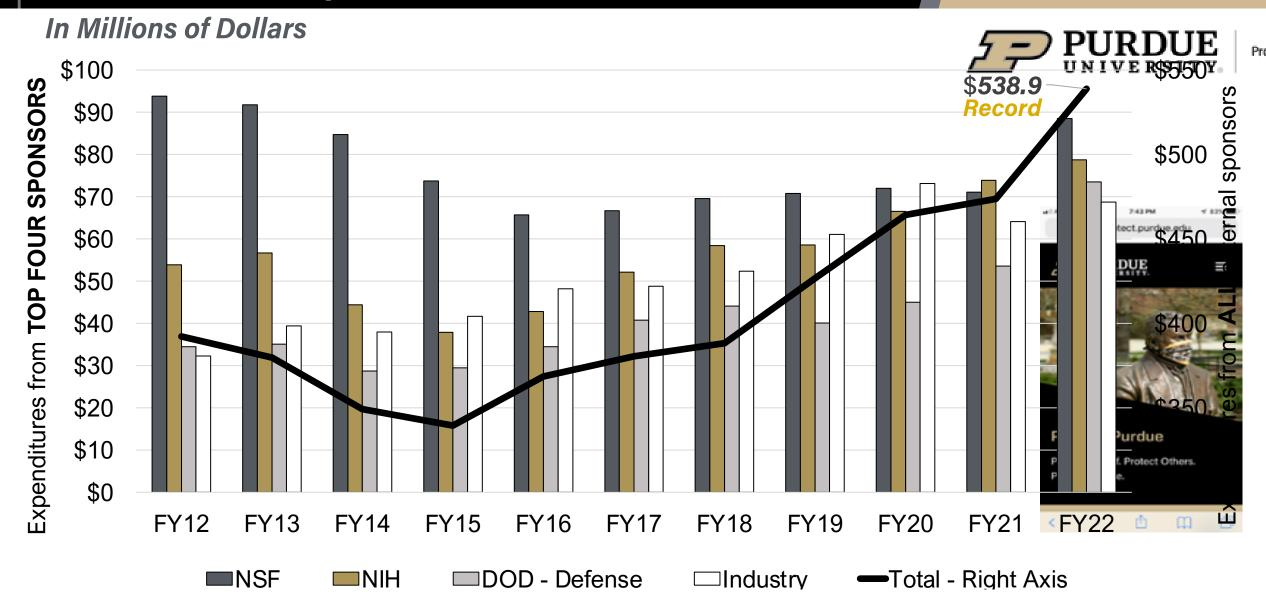
**Based on Summer 2022 pending and a



John N. Gardner Institutional Excellence for Students in Transition Award

External Research Expenditures at Purdue





Entrepreneur U.





,	<u>=</u>	F	J	J]	R	D	U	JE	3	
	7	TT	M	T 33	P	TO 6	3 T	TP 3	v l	ı

Annual Production	2012	2013	2014	2015	2016	2017	2018	2019	2020	2021	2022	Trend
# of U.S. PATENTS	54	66	100	122	118	123	128	141	180	180 Record	169	No. 6 in the world Improved from No. 27 in 2013
# of NEW LICENSES	77	87	120	131	147	135	126	136	148	159 Record	157	+106 since 2012
# of STARTUPS From Purdue Research	5	8	24	25	27	21	25 Record	17	22	13	9	Impacted by COVID & Restructuring
TOTAL STARTUPS	Not Tracked	Not Tracked	45	40	38	31	45	48	55 Record	41	24	Purdue Foundry opened in 2013

